

## **ORIGAMI TIME MACHINE**

Use this nifty invention to find out where in time you and your friends will end up!



## **GETTING STARTED**





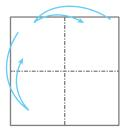
- \* Cut out all pieces along the solid lines.
- Follow directions to Fold all pieces upward or downward along score lines.



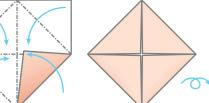


## **INSTRUCTIONS**

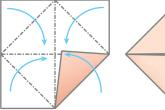






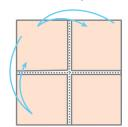


Fold corners into center on this side and flip over.






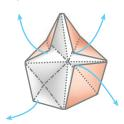
Mountain fold and unfold along dotted lines to crease vertically and horizontally.



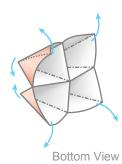
Valley fold and Unfold along dotted lines to crease diagonally.



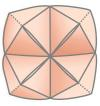
Using creases from step 4 and 5, push corners back while pulling inner corners out to open the hand positions.



Continue to open untill the bottom looks like this. Hold it from inside the cones.

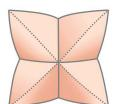


Your Cootie Catcher is now Complete! Use it to choose where to timetravel next!



Open

Top View



Closed

**HOW TO PLAY:** 

- 1. Start in Closed Position
- 2. Pick a Color Panel
- 3. Open and close once for each letter
- 4. Pick a Number Panel
- 5. Open and close that number times
- 6. Pick one more Number Panel
- 7. Lift Flap to view the Time and Place!



## **ORIGAMI TIME MACHINE**

Use this nifty invention to find out where in time you and your friends will end up!

