


GEFFECTIVEWAYS TO
MONETIZE
YOUR TRAFFIC



Before We Begin



- If you spot any issues with sound or video, let us know in the chat
- Q&A session is in the end of the webinar
- We'll send this PPT to your email
- We'll also send you a <u>Coursebook</u>
- Useful links in the chat don't miss!

Our Hosts



Valeria Palchikova
Senior Partnership Manager



Maro Chalntoupi
Senior Partnership Manager

Our Agenda

- 1. What is **Website Monetization** & How to get started with it
- 2. How You Can Monetize Your Website
- 3. What Affects Your Monetization Income
- 4. The Secret To Improving Your Monetization
- 5. The 6 Effective Monetization Methods
- Game Time
- 7. Case Study Live Streaming Website & MultiTag Monetization
- 8. Q&A Session

WHAT IS WEBSITE MONETIZATION?

& How You can get Started with it?



DO YOU HAVE A WEBSITE?

— What is Website Monetization?

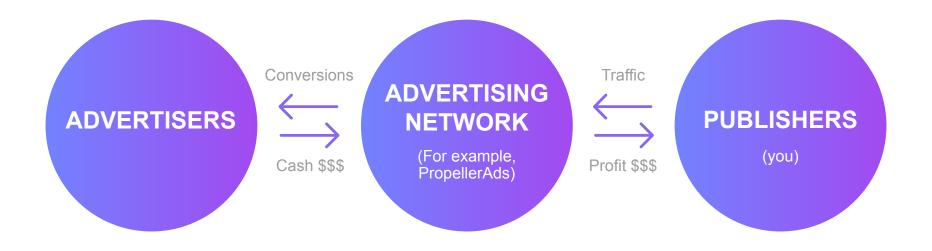
Website monetization is the art of turning traffic into money. In other words, selling your traffic to advertising networks.

What is the CPM?

Cost Per Mille or the amount (\$) you're getting for every 1,000 times one ad is seen.

Quality Traffic translates into High Profit.

— The Publisher's Traffic/Cash Flow



— How Can You Monetize Your Website?

Users: Traffic:

Daily Direct

One-time Referral

Unique Organic

Returning Social



What you need to start monetizing?



Stable Traffic (5.000-10.000 daily visitors)



Collect platform data



Understand the GEOs – in which countries **YOU** have high CPM



Promote your website enough (SEO)



Constantly update your content



Avoid sketchy traffic-boosting tactics



— All Traffic Is UNIQUE

- Two publishers **might not** have the same results
- No performance can be duplicated
- Even by taking the exact same steps you can't have similar results

HOW CAN YOU MONETIZE YOUR

WEBSITE?



The Hard Way – Mountains of Content & Work

Sponsored Posts

Paid Membership (Subscription)

Referral Links

Donations

The Easy Way – Selling Traffic to Advertisers





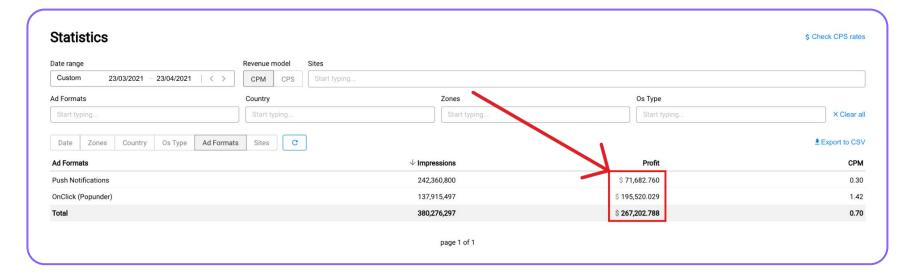






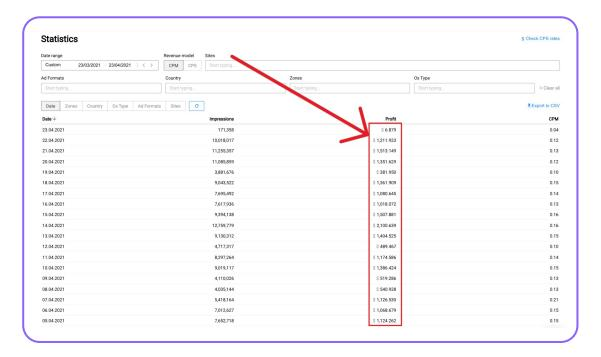


Can You Really Make Money by Monetizing with Ads?



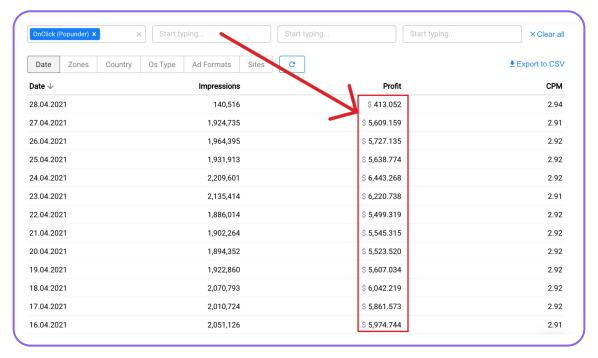


Can You Really Make Money by Monetizing with Ads?



This is what a profitable month looks like for an experienced publisher.

Can You Really Make Money by Monetizing with OnClick?



Yes, you can!

THE FACTORS THAT CAN IMPACT YOUR

PROFIT

Factors that can Impact your Profit



Mobile/Desktop Traffic

Proxy Traffic

Traffic GEOs



Demand

Seasonality

Content

Factors that can Impact your Profit Negatively

Having **fixed terms** (fixed CPM or daily fixed revenue), might not always be the best option.

For Example: When you get an offer for fixed CPM, always pay attention to the impressions counting.

Our Suggestion: Always test an ad format on dynamic rates.

Factors that can Impact your Profit Negatively

- YOU CAN'T ADVERTISE THE FOLLOWING INVENTORIES WITH US:
 - Torrent traffic
 - Adult traffic

We also use filters against: proxy, bot, fraud, and incent traffic

IMPROVING YOUR WEBSITE MONETIZATION



Proven methods to keep a high Revenue

- Keep traffic high and stable
- Get more SEO (organic) traffic
- Get more Social Media traffic
- Don't forget to pay the bills
- Optimize your ad placements

- Diversify your formats
- Use smart formats settings
- Constantly update content
- Mobile Friendly website
- → A stable CPM for your traffic

PROPELLERADS' 6 MONEY-MAKING SOLUTIONS

What You Get



6 ways that won't affect your UX



Extremely user friendly



Only serving safe content

Find out more in our **Policy**.

OnClick

- Large format, that appears on click in a new browser tab
- Generate the largest profits compared to all other formats (+200% profit)
- Pays for every impression and has dynamic CPM rates
- Easy to integrate, and works on mobile as well



Why Opt for OnClick



Default frequency 3 ads / 6 hours / 45 seconds interval



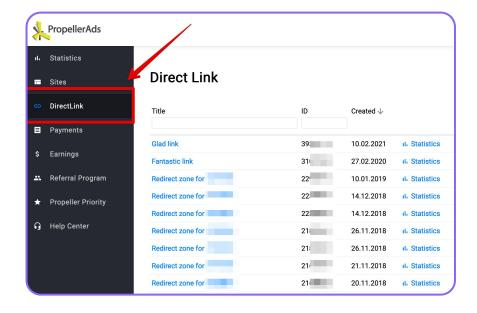
Set the frequency based on your audience



Contact Support for special feed adjustments

Direct Link

- Can also be used on social media and direct messaging apps
- No offer testing needed
- No limitation to how many to use
- No new creatives required



Why Opt for Direct Link



You can find the best placing for them with heat maps



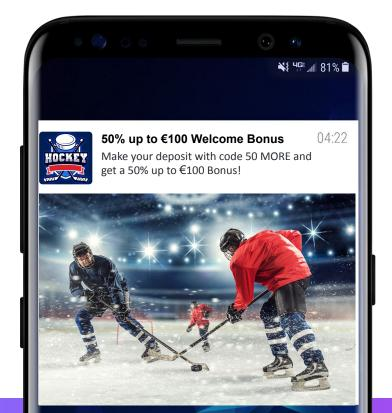
Work great with tier 1 traffic: Canada, US, UK, Europe, etc.



Can be optimized to avoid users getting used to them

Push Notifications

- Suitable for every website
- Don't affect the look of your website
- Have the highest engagement rate



Why Opt for Push



Adjustable daily frequency



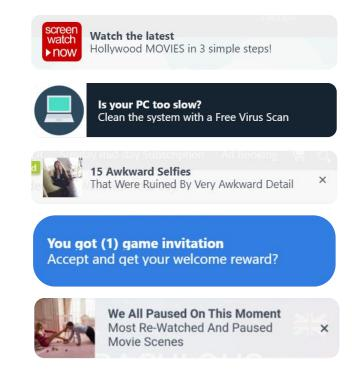
Works on all **HTTP** websites



+25% profit with the sw.js subscription window(<u>HTTPS</u>)

In-Page Push (IPP)

- Monetize iOS traffic as well.
- Work on any kind of website
- Appear at the right time
- Doesn't affect the UX
- Great alternative to banners



Why In-Page Push



IPP frequency & positioning can be adjusted based on your preferences



Change the skins based on your website's theme



Subtly introduce ads to your new users

Interstitial

- Great monetization opportunity non-conflicting with your existing ads (including AdSense!)
- Extremely customizable and user-friendly
- Can be scheduled to appear with a delay
- Full ad coverage across all mobile devices, OS and GEOs
- Only quality and brand safe ads on your website



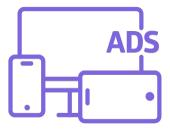
Why Opt for Interstitial



Customize the size, delays, frequency, & device based on your audience




Go great on the pages with the best traffic volumes



Work best on the platforms with the highest results

MultiTag

- Ideal for testing and beginners
- All-Ads-inclusive solution
- Reach Max profit with an optimal UX
- No analysis or optimization skills required



Why Opt for MultiTag



Use it to compare results when testing new formats



Doesn't require an independent tag for each format (4 ad formats in one Tag)

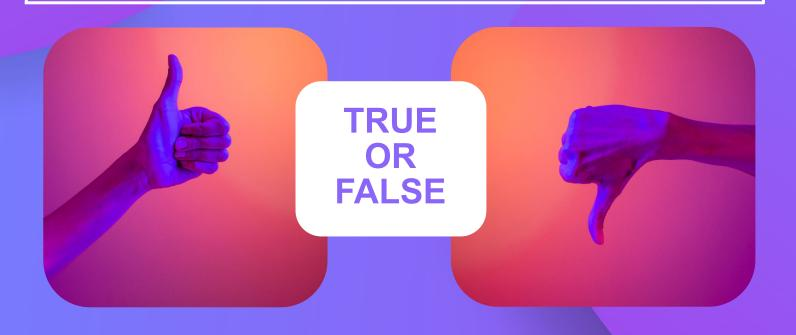


Set website on auto-pilot (analysis & optimization)

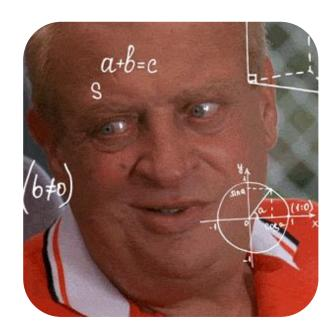


You can increase your **Push Notifications revenue** by 25%, simply uploading our sw.js file to the root directory of your website


6 IT'S GAME TIME!



When you place a tag that isn't performing after an hour, it's best to remove it as your CPM won't move any further.



When you place a tag that isn't performing after an hour, it's best to remove it as your CPM won't move any further.



With Propeller you can monetize AdBlock Traffic.




With Propeller you can monetize AdBlock Traffic.



The only way you can keep your profits high is with a fixed CPM.



The only way you can keep your profits high is with a fixed CPM.



All Propeller's formats combined won't hurt your UX.




All Propeller's formats combined won't hurt your UX.



Higher frequency capping = higher CPM.




Higher frequency capping = higher CPM.



When you're first starting with Propeller you need to choose between passive income, or easy setup.




When you're first starting with Propeller you need to choose between passive income, or easy setup.



You can get 1% of your referrals' profit, with PropellerAds referral program.



You can get 1% of your referrals' profit, with PropellerAds referral program.



The truth is...

You can get 5% of your referrals' profit, with PropellerAds referral program.

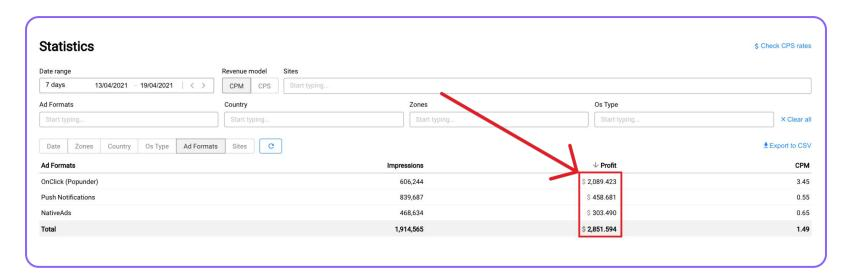


CASE STUDY



Case Study – Live Streaming

Website & MultiTag Monetization



THANKS FOR WATCHING!

Do you have any questions?

WEBINAR

6 EFFECTIVE WAYS
TO MONETIZE
YOUR TRAFFIC