



## NEW! REVOLUTIONARY NEW PRODUCT! CRYSTAL NAILS XTREME FUSION ACRYLGEL

THE UNIQUE ACRYLGEL IS A MEMBER OF OUR XTREME FAMILY WITH EASY AND TIMELESS FORMABILITY, WHICH WAS TESTED FOR MONTHS FOR PROFESSIONAL AND QUICK SALON WORK.

In five popular colors: the most popular Cover Pink, brilliant Extra White, transparent Clear, NEW! White which is perfect for Baby Boomer and a solid French, NEW! more lively nailbed colored Transparent Pink

- ACRYLGEL builder product
- extreme density, does not heat up
- At sculpting, excellent controllability of hard gels and the formability and durability of the acrylics characterizes it
- Tube packaging accurate dispensing, without wasting of the product
- No need for base gel
- Only Cleanser needed for the application no allergic reaction and unpleasant odors
- Easy and timeless formability it does not move before curing
- The finished product has the flexibility of the gel combined with the strength of the acrylic
- Extremely easy to file cuts back on time
- More precise sculpting thrifty, you can save time on filing
- Faster salon work means more clients
- tested

New generation, non-heating, Xtreme dense, perfect shaping and easy to file hybrid AcrylGel builder gel. At sculpting, the controllability of the gel and the formability of the acrylic characterizes it. After curing, it will have the flexibility of gel combined with the strength of the acrylic. Can be filed easily after curing and cleansing.

The brand new tube packaging provides cleaner working conditions. Accurate dispensing: a sufficient amount of product is applied to the nail without any waste. Makes sculpting faster compared to gels and acrylics. No need for base gel. Only use it with Cleanser thus doesn't cause allergic reaction and doesn't have unpleasant odor.

Easy to file. Fast and easy shaping makes it more confortable for both the professional and for the clients as well. Suggested files: Xtreme 180/180 (green), Classic 150/150 (blue) zebra file, new IronX 150/180.

When sculpting or filling, It will not lift- even with problematic nails.


Can be combined perfectly with the other builder products- gels and as well as acrylics.

Suggested top gels: Cool Top Gel and Xtreme Top Shine.

Apply it with a softer brush: Nero Merlo I., CoverPRO, Xtreme acrylic brush, or any type of round natural hair brush.

30g -





ade with Cover Pink and NEW White Xtreme Fusion Gel Acryl Gel and Swarovski stones by Alexansra Méhés



#### **NEW! REVOLUTIONARY NEW PRODUCT!** CRYSTAL NAILS XTREME FUSION ACRYLGEL

THE UNIQUE ACRYLGEL IS A MEMBER OF OUR XTREME FAMILY WITH EASY AND TIMELESS FORMABILITY, WHICH WAS TESTED FOR MONTHS FOR PROFESSIONAL AND QUICK SALON WORK.



For nail bending it should be applied in two layers, use the lamp between the layers, than pinch it.

Cure time in UV/LED lamp: 2-3 mins., In LED lamp 1-2 mins. Pinching time in UV/LED or LED lamp 7-15 secs (depends on the strength of the lamp.)



#### Cover Pink:

In the most popular Cover Pink color. For bending should be applied in two layers, use the lamp between the layers, than pinch it. Cure time in UV/LED lamp: 2-3 mins., In LED lamp 1-2 mins. Pinching time in UV/LED or LED lamp 7-15 secs (depends on the strength of the lamp.)



#### Extra White:

Cure time in UV/LED lamp 4-5 mins, in LED lamp 2-3 mins.



Cure in closed ended and bottom-mirrored lamp to be sure that the light shines from all directions.



#### **NEW! Transparent Pink:**

More lively nailbed color. Using it on the surface of Cover Pink a warmer tone of Cover color can be achieved. Excellent for competitions. For bending- it should be applied in two layers, using the lamp between the layers, then pinch it.

Cure time in UV/LED lamp: 2-3 mins., In LED lamp 1-2 mins. Bending time in UV/LED or LED lamp 7-15 secs (depends on the strength of the lamp.)



#### **NEW! White:**

The newest white tone, more natural than Extra White thereby perfect for creating modest French nails, or a pretty transition can be achieved in the Baby Boomer technique. Perfectly cures on a base layer free edge even in full thickness. Easy to bend.

Cure time in UV/LED lamp: 2-3 mins., In LED lamp 1-2 mins. Bending time in UV/LED or LED lamp 7-30 secs (depends on the strength of the lamp.)







\*Curing time: 4-5 mins in UV lamp.



BY MÁRIA KONCSIK



Spray Prep, then apply Acid Free Primer.



in almond shape, then create the nail extension corresponding to the almond shape on the form with The rylGel. Plunge the brush into the mixture of Cleanser and Liquid to avoid sticking into the material. Cure it 30 secs in LEDExtreme UV/LED lamp, bend it 10 secs, then cure it another 30 secs.





Create Fusion Gel AcrylGel to forming a transition to the white free edge. Cure it 2-3 mins in LEDExtreme UV/



After cleansing shape the nail with Xtreme 180/180 green file, then buffer the nail 100/180 (with pink inside). Remove the dust with Dust Brush premium.



Cover it with Cool Top Gel. Use White Pearl ChroMirror chrome pigment powder, R116 and R119 Royal Gel, and No.17 RoyalCream Gel for decoration.





#### **TUBE SQUEEZER & IRONX FILE**

#### **NEW! TUBE SQUEEZER -**

#### FOR XTREME FUSION AKRILGEL

For easier and faster salon work. Rollers made of aluminium so it is durable and long lasting. Suggested for Xtreme Fusion AkrilGel. Using the squeezer prevents bubbling the gel after squeezing out.



#### FOR XREME FUSION AKRILGEL

Suggested for Fusion AkrilGel, 150/180 grade, waterproof, half-moon shaped, specially coated file, 4-5 times more durable than the regular files, can be disinfected, easy to clean with a nail brush. The surface is extremely durable and stronger than the similar numbered Xtreme files.





#### NEW! XTREME FUSION ACRYLGEL

#### **INTRO KIT**

The kit contains the new Xtreme Fusion AcrylGel so you can try this unique and revolutionary non-heating, dense and easy to file builder product. At sculpting, the controllability of the gel and the durability of the acrylic powder characterizes it. The finished product has the flexibility of gels that is combined with the strength of the acrylic. Almost perfectly cures to a non-cleansing and dry finish. After curing should be cleansed then easily shapable with a file.



IT'S TIME FOR YOU TO TEST YOUR FUTURE HYBRID MATERIAL IN YOUR SALON!

FROM APRIL!

·INTRO KIT.





XTREME



## NEW! EASY OFF HARDENER GEL MILKY WHITE

Sheer, milky white, soak-off, flexible nail strenghtener gel. Suggested for enhancing the durability of the natural nails. Use it for solid milky effect or for creating Baby Boomer nails. Cure time in UV lamp 2-3 mins, in LED 1-2 mins.

Perfect choice for Baby Boomer nails!



15ml





#### **NEW! COOL TOP GEL**

**COOL TOP GEL NON-CLEANSING** 

#### **SOAK-OFF SUPER SHINE IN NEW 15 ML VERSION**

Non-cleansing, soak-off, medium density, durable and transparent shine gel in new 15 ml version. Beautiful bright top gel which lasts for weeks. Yellowing-free. There is no need for cleansing after curing. Suggested for gel and acrylic nails, 3 STEP and ONE STEP Crystalacs. With the usage of this gel the dark colors will not turn into a blue-lilac shade. Cure time in UV lamp 2-3 mins, in LED lamp 1-2 mins.

4ml –

8ml -

NEW SIZE! 13ml -





13ml



#### **NEW! 3 STEP CRYSTALAC TRENDCOLORS 2018 SPRING-SUMMER**

#### **EXTREME DURABILITY AND WONDERFUL COLORS IN 3 STEPS!**

Impossible to choose from these six colors. One by one are mischievously happy and so gorgeous, we wouldn't want to have to choose. The NEW! 3S78 Snow white, NEW! 3S79 (Classical) ecru, NEW! 3S80 Persian pearl will be essential accessories of every nail artist's arsenal. Not just for brides! The lightness of NEW! 3S801 Majestic flamingo and softness of the NEW! 3S82 Fragrant hyacinth perfectly compliment each other. The NEW! 3S83 Aguamarine could be fresh spring color in the salons.

8ml -



Fragrant hyacinth

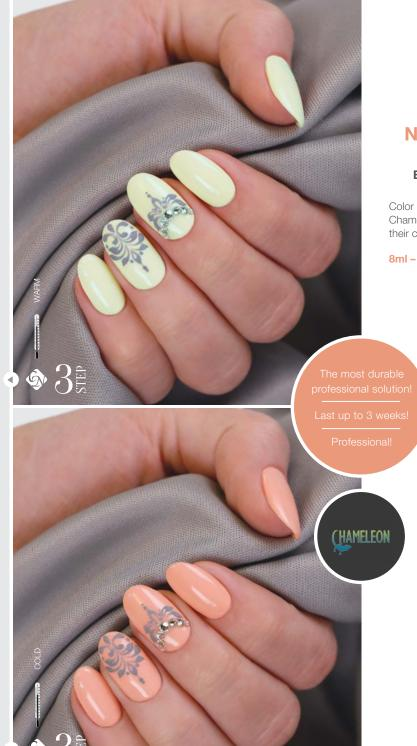


Aquamarine





Majestic flamingo





#### **NEW! CHAMELEON THERMO CRYSTALAC COLORS**

#### **EXTREME DURABILITY AND WONDERFUL COLORS IN 3 STEPS!**

Color changing by temperature, maximum pigmentation, the Chameleon Thermo CrystaLacs will never get old, they change their colors like chameleons!



Steel gray



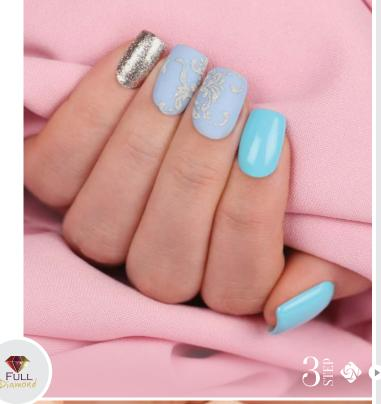
#### **NEW! FULL DIAMOND 3 STEP CRYSTALAC COLORS**

Never can get enough of glitter! This is true for all seasons. Especially when it comes to these 4 beautiful colors of Full Diamond 3 STEP CrystaLac.

8ml -

Winter Bestseller! The













#### NEW! THE FIVE MOST POPULAR GUEST FAVORITES 3 STEP CRYSTALAC COLORS

IN THE SIZE OF 13 ML!

The five most popular and most often requested 3 STEP CrystaLac colors are now available in a new 13 ml size. Besides the essential basic Black and Soft White here is every women's favorite Ferrari Red, the fine pinky Rosequartz and a natural nude Autumn Rose also.

CN tip:
Must have 3 STEP
CrystaLac colors in
13 ml size at a super
price!





3S12 Black

3S26 Ferrari red



3S27 Soft white



3S35 Rosequartz



3S42 Autumn Rose





## NEW! ONE STEP CRYSTALAC TREND COLORS 2018 SPRING-SUMMER

#### QUICK GEL POLISHING WITH VIVID COLORS

Fresh, creamy and happy shades which will be the most wanted colors of spring and will be the biggest salon favorites. Do not even bother to put them away, it's better to leave them on the table. We bet your first client will strike at the NEW! 1S58 Peach foam or the NEW! 1S59 Punch pudding. Purple admirers attention! The NEW! 1S60 glowing mallow will be a real hit. Based on the experiences of last spring it is sure that the NEW! 1S60 Spearmint will be a popular choice too.

4ml – 8ml –

One Step

Base and top coat is not necessary!



1S58 Peach foam



1S59 Punch pudding



1S60 Peachy mallow



1S61 Spearmint









#### NEW! ROYAL GEL TREND COLORS 2018 SPRING/SUMMER

## NON-CLEANSING COLOR GELS IN A SINGLE COAT


The groundhog came out of his den, snowdrops are gone from the ground, budding trees everywhere. It's spring. One of the most beautiful seasons when everything dresses in new clothes. Everything revitalizes, everybody is filled with energy. You will paint the most beautiful flowers with these new colors.

#### 4,5ml -

Try our new colors in 3ml size! Hurry up! Available for a limited time only! 3ml –









s made with Cover Pink and Transparent Pink Xiverne Fusion Cell AcryCell , R117 and R118 Royal Gel, pink k, blue and white Art Gel paint gels, Crystal mermaid dust #3 and Swarovski stones by Ágnes Sebestyén.





No. 1, No.4, No.5, NEW No. 16, NEW Art Gel paint gel by Dóra Kesztyűs.

Valis made with NEW 1SS8 Peach foam ONE STEP CrystaLac, decoration 1 Vo.17 and NEW No.18 RoyalCream Gel pastagels, R7 Royal Gel and white

> Nails made with Cover Pink and ' tagel, R116 Royal Gel and Swar

## NEW! ROYALCREAM GEL COLOR GEL

## NON-CLEANSING, HIGHLY PIGMENTED PASTE GEL

Non-cleansing, highly pigmented color gels that are combining the thickness of Art Gels and the easy

handling of Royal Gels. Does not run and has a pastelike consistency, providing a 3D effect for the

designs that you create. Cures well even if applied in a thicker layer. The colors can be mixed perfectly such as the Art Gel painting gels.

Curing time: 2-3 mins in UV lamp, 1 min in LED lamp (applying thicker layer: 1,5 min).

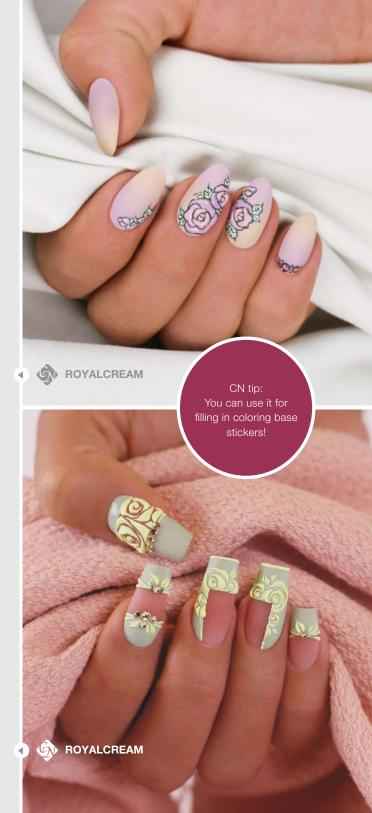
Available in deligthful, creamy ice-cream colors.


#### 3ml -





3ml





#### **UNIVERSAL AND 3 STEP CRYSTALAC BASE GELS**

#### **UNIVERSAL BASE GELS**



#### **COVER LIGHTPINK BASE GEL**

Colored base gel in paler

#### pink shade

Unique developed, colored, flexible, easy to soak off, paler pink shade version of Cover Pink Base Gel. Like Cover Pink Base Gel, it's extremely easy to handle, it can be spread easily on the nail surface. In paler pink shade, less pigmented than Cover Pink Base



#### **COVER PINK BASE GEL**

Colored base gel

Unique development! Colored, flexible, soak off base gel with good adhesion. Its color is identical with the most popular Cover Pink color. It is extremely easy to handle, it can be spread easily on the nail surface. A slightly sticky layer remains on the surface. Easy to soak off, the soak off time of a nail created with this: approx. 8 mins.



#### **BASE GEL**

The base gel that is flexible, soak off, provides an extreme adesion for 3 STEP CrystaLacs. Use it in a thin layer for the perfect adhesion and better soak effect.



#### **COLOR UP! BASE GEL**

"Color tunning" under 3 STEP CrystaLac!

Softer, white, flexible, strong adhesion base gel, especially under 3 STEP CrystaLac gel polish. Soaks off perfectly. Easy to handle. Use it thinly, in one layer. It easy to apply with the soft brush. If applied under the STEP CrystaLac it, gives extra vivacity to the applied colors.



#### **BUILDER BASE GEL** THE STRONGEST ADHESION CN BASE GEL

Incredible strenath adhesion, new development: say goodbye to adhesion problems even in case of the most problematic clients. Easy to apply, a bit more dense, the shorter brush makes your work more even. Apply under CrystaLac, but in this case the solubility will decrease, because of the stronger adhesion.

Cure time in the UV lamp: 2-3 mins, in LED: 1-2 mins.

4ml -8ml - Cure time in the UV lamp: 2-3 mins, in LED: 1-2 mins.

4ml -8ml -

Cure time in the UV lamp: 2-3 mins, in LED: 1-2 mins.

4ml -8mI -

15ml -

Cure time in the UV lamp: 2-3 mins, in LED: 1-2 mins.

4ml -8ml -

Cure time in the UV lamp: 2-3 mins, in LED: 1-2 mins.

4ml -

15ml -

#### **UNIVERSAL AND CRYSTALAC TOP COATS**

#### UNIVERSAL **TOP GELS**



#### **EASY OFF TOP**

The final layer of 3 STEP CrystaLacs, soluble, flexible, durable and super shinny. By using this, Crystalacs get a long lasting shine. Use thinly for better solubility.

Cure time in UV lamp: 2-3 mins, in LED: 1-2 mins.

15ml -



#### MATTEVER **MATTE TOP GEL** Non-cleansing, soak off matte top gel

soak off, flexible matte top gel you will be able to obtain a longer lasting matte effect than ever before. You can use it over gel polish- require cleansing after cues, hard gels and acrylic as well. Its non-cleansing gel nails and 3 Step and property offers a new way One Step CrystaLacs, as it to decorate/design with it. does not give a blueish-pur-Cure it nail by nail.



#### **COOL TOP GEL** Cleansing-free, soak-off super shine

Cleansing-free, soak-off, With this non-cleansing, medium viscosity, transparent top coat that keeps its spectacular shine for weeks.

Non-yellowing. Does not ring. Perfect for acrylic and One Step CrystaLacs, as it plish tint to darker shades.



#### Cure time in the UV lamp: 2-3 mins, in LED: 1-2

4ml -

8ml -

Cure time in the UV

NEW! 13ml -

lamp: 2-3 mins, in LED: 1-2 4ml -

8ml -

#### ONE STEP CRYSTALAC **TOP GELS**



#### SUPER SHINE **OPTIC**

#### NO CLEANSING, SOAK **OFF SUPER SHINE** No cleansing, flexible, soak

off, clear shine gel with a brush. It has been developed to increase the durability and shine of th ONE STEP Crystalacs. It has optical brightening effect, so it brightens the white and light colors, makes the darker colors more vivid.



#### **ONE STEP CRYSTALAC DURABLE, FLEXIBLE,** SOAK OFF, CLEANSING FREE SHINE FOR

CRYSTALAC!

**0 TOP** 

You can add an even more durable cover shine on your ONE STEP CrystaLacs It will

not come off or get matte. It protects the fragile natural nails like a transparent, shiny shield for 2-3 weeks. You do not even have to buff thanks to its strong adhesion ability (We recommend the New Soft Touch Buffer, it will not weaken the natural nail.

Cure time in the UV lamp: 2-3 mins, in LED: 1-2

15ml -

## **CRYSTALAC TOP GELS**



3 STEP

#### **CLEAR/TOP 0 CRYSTALAC**

Sealing layer for 3 STEP CrystaLacs, soak-off, flexible,

durable and super shiny! They give a long lasting shine for the CrystaLacs. Apply

thinly in order to reach better solubility!

CN tip: Do not overcure the 3 STEP CrystaLac, so the top can adhere perfectly!

**Cure time in the UV** lamp: 2-3 mins, in LED: 1-2

4ml -

8ml -

15ml -

Cure time in the UV lamp: 2-3 mins, in LED: 1-2

4ml -8ml -

8ml -

3ml -





## NEW! MOST WANTED! BEST & TREND COLORS OF SPRING/SUMMER KITS

The most popular colors of spring/summer and the hottest fashion tones of the season, available in a kit at a super price.



NEW! MOST WANTED! BEST & TREND COLORS OF SPRING/SUMMER ONE STEP CRYSTALAC KIT

The kit contains: 1S14, 1S34, NEW! 1S59,

4x4ml



NEW! MOST WANTED! BEST & TREND COLORS OF SPRING/SUMMER 3 STEP CRYSTALAC KIT

The kit contains: 3S57, 3S60, NEW! 3S79, NEW! 3S81

4x4ml



NEW! MOST WANTED! BEST & TREND COLORS OF SPRING/SUMMER COLOR GEL KIT

The kit contains: 130, 308, 312, 608

4x5ml



NEW! MOST WANTED!
BEST & TREND COLORS OF
SPRING/SUMMER ROYAL
GEL KIT

The kit contains: R79, R80, NEW! R116, NEW! R118

4x4,5ml



NEW! MOST WANTED!
BEST & TREND COLORS OF
SPRING/SUMMER COLOR
POWDER KIT

The kit contains: FD1, FD3, FD4, FD7

4x3,5g (4x5ml)









NEW!











NEW!

NEW!















#### NEW! CRYSTAL NAILS CHROMIRROR CHROME PIGMENT POWDER

#### WHITE PEARL

Special pearly White chrome powder that makes every decor color more elegant. Indispensable decoration for bridal nails. Easy to use: apply it onto a non-cleansing surface: Royal Gel, ONE STEP CrystaLac, O/clear ONE STEP CrystaLac, Super Shine Optic, Xtreme Top Shine and Cool Top Gel. Cure it for approx. 80%- (until it is not sticky anymore but not fully cured yet) rub the powder into this surface. Apply Acid Free Primer to the nail surface and the edges and cover it with 2 layers of top gel.

CN tip:
Apply Acid Free Primer
to the surface of the
ChroMirror chrome
pigment powders to get
perfect adhesion. Cover
it with 2 layers of Cool
Top Gel!



White Pearl











#### **NEW! STAMPING LAQUER**

Quick drying nail polishes especially developed for nail stamping that cover perfectly. Denser, more pigmented polishes developed for nail stamping - with them even the smallest design can be applied, as it perfectly fills in the engraved design of the stamping plate.



#### **NEW! PLATINUM FOIL -**IN LOVING PASSION RED AND **HOTTIE PARTY PINK COLORS**

Smaller pigment wafers than Crystal Flake. Pressed into sticky surfaces, you can get foil effect. Rubbed into non-cleansing surfaces, you will get a silver or gold ChroMirror effect? Available in loving Passion Red and hottie Party Pink colors.



## NEW! DOUBLE-HEADED, EXTRA STRONG TIGER EYE MAGNET

Two headed Tiger Eye magnet with thicker and extra strong magnet head. Draws definite a line to the more difficult Tiger Eye colors too. With the help of the special disk-shaped head your Tiger Eye CrystaLac technique will level up.



#### **NEW! GEM GLUE GEL -**

### SOLUBLE GUM GEL FOR RHINESTONES AND BEADS

Perfect texture, easy to handle, soak-off glue gel. Mainly for attaching rhinestones and beads to the nail surface. The rhinestones do not slide on it. After positioning the rhinestones cure them in UV/LED lamp then cleanse them with cleanser. It cures to a shiny finish.

Curing time: 2-3 mins in UV lamp, 1-2 mins in LED lamp.





#### **NEW! JEWELRY STICKER**

6x6 cm, jewelry effect, self- adhesive, easy to use stickers. Thanks to its thin and flexible material it's easy to perfectly position them on the nails. For best results use them on a shiny and dry surface.

- in case of using 3S and OS, 1S colors apply them before applying the top gel
- in case of GL colors apply them over a layer of cleansed top gel and cover it with another layer of top gel for a longlasting finish.





Nalis made with Cover Pink Xtreme Fusion Gel AcryGel, NEW 1558 Peachy fram and NEW 1559 Punch pudding. NEW SIED pycytelass, deopration: human between the At Gel paint gels , NEW White Pearl ChroMirro Advances reprinced towards and NEW behave 15th-ber his Behave Managers.



#### **NEW! SWAROVSKI COCKTAIL MIX**

5×20 Swarovski stones in different trendy colors and sizes (100 pcs total) at a great price. You can create a whole bunch of fantastic colorful designs. You can't go wrong with buying all the colors! Available in 5 colors:

- Purple Haze
- Lady Violet
- Bora Bora
- Blue Caribbean
- Cosmopolitan













Purple Haze Cosmopolitan

Bora Bora

#### **NEW! OMBRE STICK HOLDER**

Practical plastic storage box for Ombre Sticks (sponge headed ombre brush) and for sponge heads. Thanks to the special black coating your tool will be protected from the rays of UV/ LED lamp and the Sunlight. Cleaning of the sponge heads is suggested after every use.



#### **NEW! C-CURVE** STICKS PREMIUM KIT

Sometimes it can be really tough to get that C-curve to bend perfectly, and squeezing it too much can lead to too narrow of a curve. These sticks work like a charm and they are perfect for bending the reusable aluminium forms as well. The file at the end of the sticks helps with precise filina.

The kit contains: 5 different sizes of C-cure sticks



#### **NEW! CRYSTAL NAILS SILICONE** PRACTICE PAD

Two sided Silicone practice pad that is suitable for practicing sculpting, perfecting your lines and handmade patterns. Made with unique graphics. Easy to clean and also protects the table from getting dirty. Remove the uncured gel with a cleanser pad or fiber free towels saturated with cleanser. The cleaning is suggested with soapy warm water on the silcione part. In size 30x40 cm.







#### **NEW! WEDDING NAIL ART COLLECTION**

#### **EVERYTHING YOU NEED TO CREATE MARVELLOUS BRIDAL NAILS**

The most delicate task and also a great honor to do a bride's nails for the most important day of her life. Not only her hair, her makeup, her dress will be dreamlike and perfect but her nails as well. You will find everything in this kit to make this happen.

#### The kit contains:

- NEW! White Pearl ChroMirror Chrome pigment powder
- NEW! Jewel Sticker #1
- Aurora ChroMirror Chrome pigment powder
- Crystal mermaid dust #3
- Silver Mica, big
- SS5 silver Swarovski stone 001 (20 pcs/pack)
- SS5 AB Swarovski stone 001AB (20 pcs/pack)
- silver mini beads

# CN tip: This kit has everything you will need to create marvellous bridal nails!

#### **NEW! CRYSTAL NAILS PRICE LIST, 3 TYPES**

No more hand-written lists with your prices! Put your price list to a clearly visible place where your clients can have more information in advance about the available services. Available in 3 versions. Size: A/4.





#### **NEW! CRYSTAL NAILS HOURS SIGN, 3 TYPES**

Decorative HOURS sign with a blank section for your phone number. In 3 crystal styles. In size: A/4.

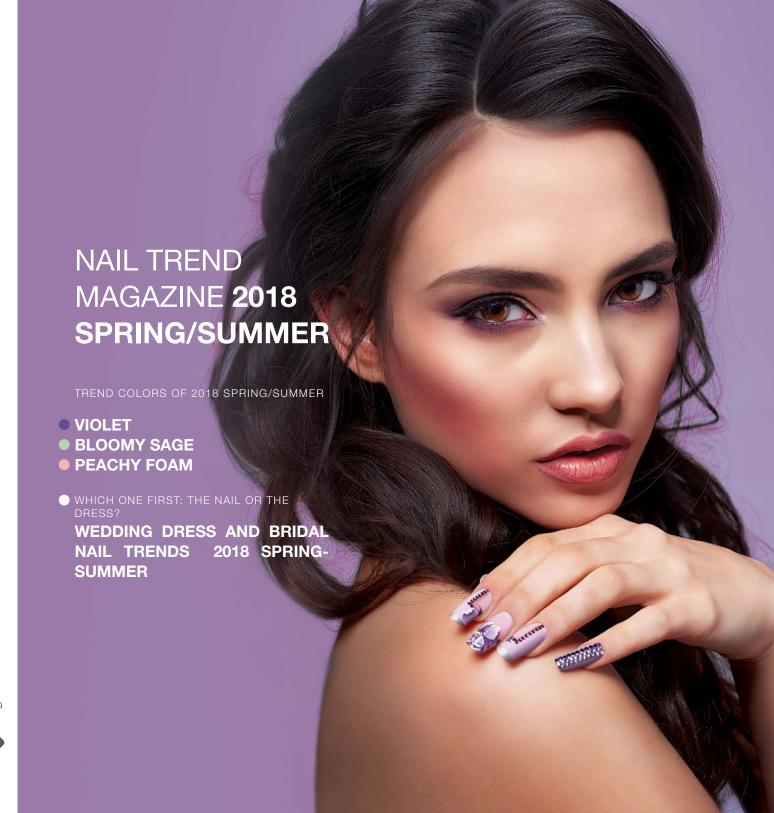


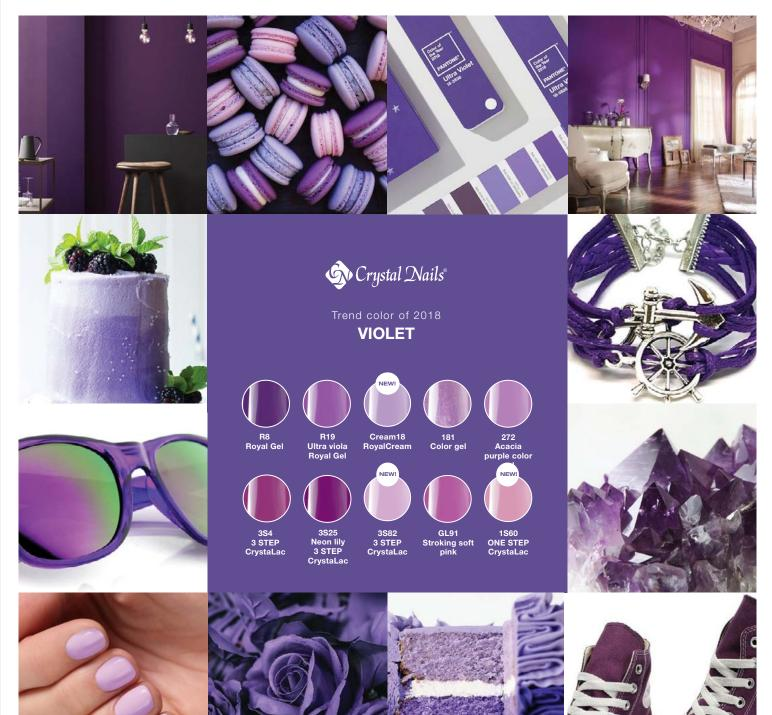
#### **NEW! CRYSTAL NAILS BIG DESIGN BAG**

Large shoulder bag with a unique CN design. Size: 38,8x48,4x12,2 cm

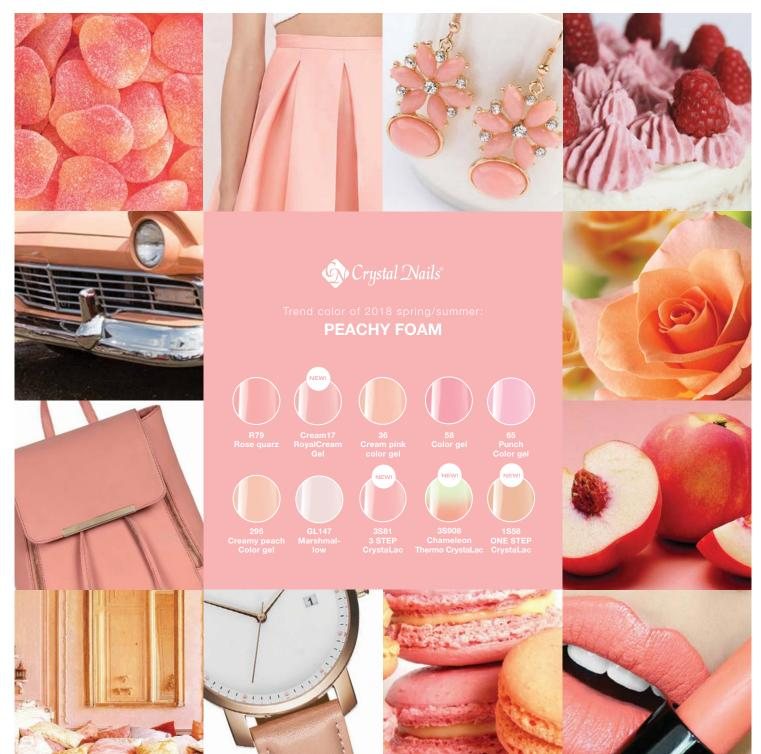












#### WHICH COMES FIRST: THE NAIL OR THE DRESS?

WEDDING DRESS AND BRIDAL NAIL TRENDS 2018 SPRING/SUMMER

#### **CHIFFON FANTASY**

Soft, lacy pattern with Royal Cream Gel pasta gel, Xtreme Fusion Gel AcrylGel on Baby Boomer base. Combined with tiny gold decoration.

#### **LACY MIRAGE**

The NEW White Pearl ChroMirror chrome pigment powder gives glittering glow. Combining with Art Gel paint gels motives the result is dazzling. Swarovski stones and beads cannot miss this time.

#### **ECRU DREAM**

Sophisticated Baby Boomer, Lace Gel with rose pattern, gold stamping motive and some Swarovski Pixie. For moderate and wild brides, too.



#### WHICH COMES FIRST: THE NAIL OR THE DRESS?

WEDDING DRESS AND BRIDAL NAIL TREND 2018 SPRING/SUMMER

#### "FOAMY" ENCHANTEMENT

For "foamy" dress, a delightful RoyalCream Gel rose with its passionate decorations. The extras are Transfer foil, bead, Jewel Sticker, nail stamp and Swarovski stones!

#### **TULLE CHARM**

The delightful lacy pattern with Art Gel paint gel, the Swarovski stones and beads create perfect harmony. The Lace Gel rose on ring finger is a discrete sign: put the ring on it!

#### **ORGANZA MAGIC**

Minimalist design with breathtaking lifelike rose, made with Art Gel paint gels. Perfect pair. We do not even know which one we admire!

