

It is designed to integrate with ERP systems to provide visibility of inventory levels and investment, produce quality forecasts and optimal replenishment recommendations.

Visual dashboards display overall inventory performance and provide early warning of items needing attention.

NETSTOCK is easy to use, quick to adopt and can be accessed anytime, anywhere via web browser or mobile device.

Benefits

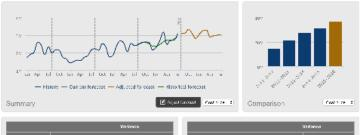
- Reduce inventory by 10%-25%, reduce working capital and improve cash flow.
- Improve fill rates by 2%-10%, minimize stock-outs and increase sales.
- Significantly reduce the time spent on planning, forecasting and ordering.
- Better inventory visibility, including early warning of items needing attention.
- The right inventory in the right place at the right time, helping you to grow your business.

"Along with the comprehensive feature set found in NETSTOCK, I found them to be 100% transparent in everything they do."

James Shotts, VP of Operations, Ram Products



Track performance and identify problem items through interactive dashboards with drill down features



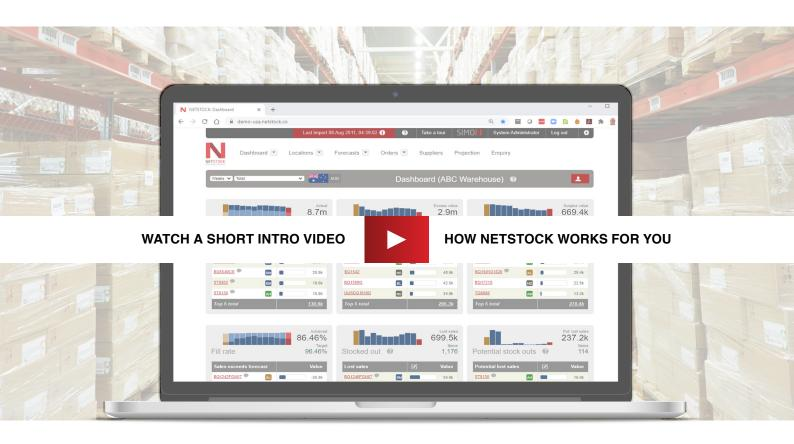
			Variance	
Product code	Order value	%	Value	
ICHERRIN .	35 PF	-285 COS6	18.06	
equality: 🙀	45.04	-60 396	16.16	
0.75(4)	5	-515 C096	ma 🔳	
ICHERON D	11.04	-160 07%	ne I	
Komisaak 🔝		-63.57%	to each	
Top 6 fotal			-67.7k	
Sales exceeds	forecast		[8 points 2] Edinacet	

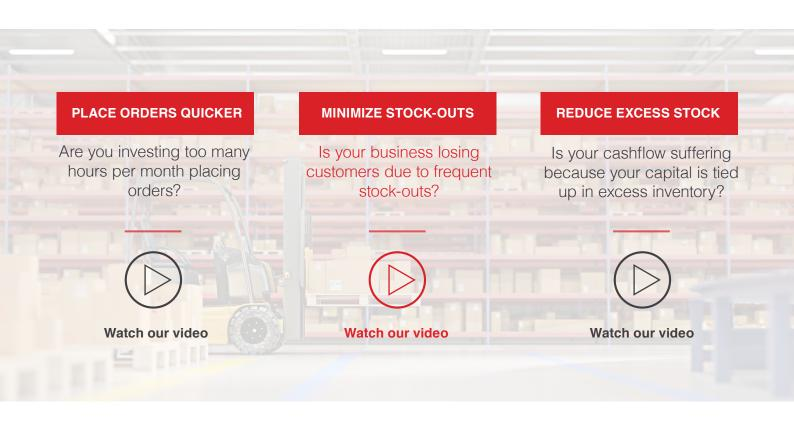
Product code		Order value		Value
essere.	2	1.79	1870 0035	26.06
идовень и	72	161.34	177 1435	8104
8181500	720	47.04	451 5835	non II
нам 🧖	(II)	5	490 1935	10.64
800411 🖤	W-	5	12 7034	200
Tops 5 foto/	150.0k			
Forecast exceeds sales				[a potent d Eulimaa

Utilises the latest forecast technology to generate item forecasts while facilitating manual overrides

Make better inventory descisions

with NETSTOCK's intuitive, cloud based, inventory management





Fast to Implement and Cost-Effective

Being a cloud application, NETSTOCK can be implemented in days and is accessible anytime, anywhere.

- No local server installation, providing worry-free updates and maintenance.
- · No additional hardware or software to purchase.
- · Delivers rapid deployment and scalability.
- No licence fees, no yearly maintenance fees and no cost to upgrade.
- A once-off cost to implement and a monthly subscription fee with no minimum term.
- · Allows for easy adoption with minimal risk.

Features

Dashboards provide visibility

NETSTOCK delivers an up-to-date view of your inventory, so you know what's going on – and what's going wrong.

Dashboards track KPIs, giving you an unprecedented visibility into the health of your inventory and the purity of your data.

Classification provides focus

NETSTOCK gives you the tools to focus your energy where it will have the most impact, so you can continue growing your business.

Classify your stocked items by both value and velocity to learn new insights about your inventory with the app's Classification Matrix.

Identify your fast moving high value items, your slow moving expensive items, or your fast moving inexpensive items.

Save time creating and reviewing forecasts

NETSTOCK generates accurate, data-based forecasts that save you the time, hassle, and errors of manual forecasting.

Best-fit forecasting creates high-quality forecasts for the bulk of your items, while the dashboard highlights the small percentage of items that need manual intervention.

NETSTOCK gives you the tools to create the best possible forecast, resulting in optimal purchasing and planning – helping you to grow your business.

Create orders at the click of a button

NETSTOCK automatically collects, collates, and processes your inventory data, presenting you with ideal order recommendations with one click.

Easily resolve how to fill containers by volume or weight, or to meet supplier imposed minimum unit quantities or order values.

Order ahead when buyers are due to go on leave or cater for supplier shutdowns such as Chinese New Year.

Save time and improve your ordering process by reviewing, downloading and importing orders.

Easy-to-use graphical user interface

The easy-to-use interface for desktops, tablets, and mobile devices has been designed to be as intuitive as possible.

Standard web behaviour enables intuitive navigation and improved ease-of-use.

Built-in support tips provide more detailed explanations.

Rich, dynamic graphics enhance understanding.

Filter listings and download them to a CSV file, or drill through to individual item details.

