

SIENNA RATTAN BED DOUBLE, KING AND SUPER KING

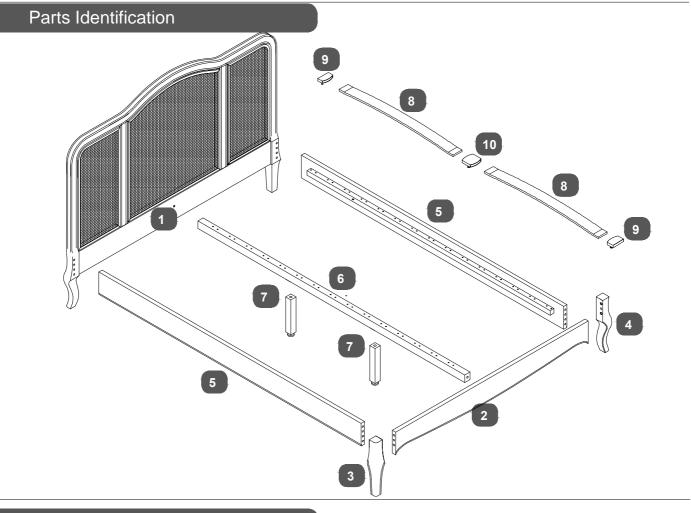
PLEASE READ this sheet prior to assembly to familiarise yourself with the various stages of construction.

Carefully open the pack supplied and check the contents against the parts and fittings check list. Do not destroy any of the packaging until you are certain that you have all the necessary parts for the assembly.

Please ensure that the packaging is disposed of in a safe and environmentally friendly way.

CAUTION: There are small components used in the construction of this unit. These loose items should be kept away from young children during assembly, to avoid the danger of choking.

IMPORTANT: BEFORE STARTING TO ASSEMBLE THE BED - PLEASE READ THESE INSTRUCTIONS CAREFULLY.



Parts Checklist

Ref.	Description	Qty	Box	Ref.	Description		Qty	Box
1	Headboard	1	1	7	Centre Rail Support Legs	Double / King/Super king	2/2/4	1
2	Footboard	1	2	8	Bentwood Slats	Double / King/Super king	28/30/45	2
3	LH Legs for FB	1	1	9	Single Plastic Caps	Double / King/Super king	28/30/30	1
4	RH Legs for FB	1	1	-	0	Bousio frang/oupor aing		
5	Side Rails	2	3	10	Double Plastic Caps	Double / King/Super king	14/15/30	1
6	Centre Rail Double&King	1	3					
	Super King	2	3					

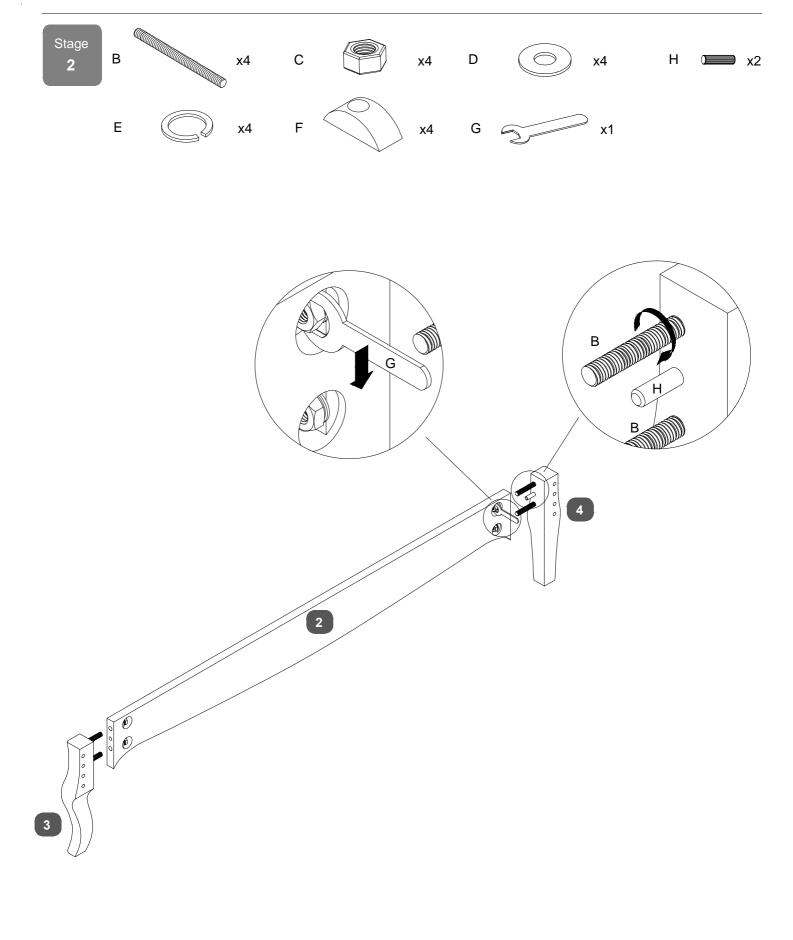
Page 1 of 7

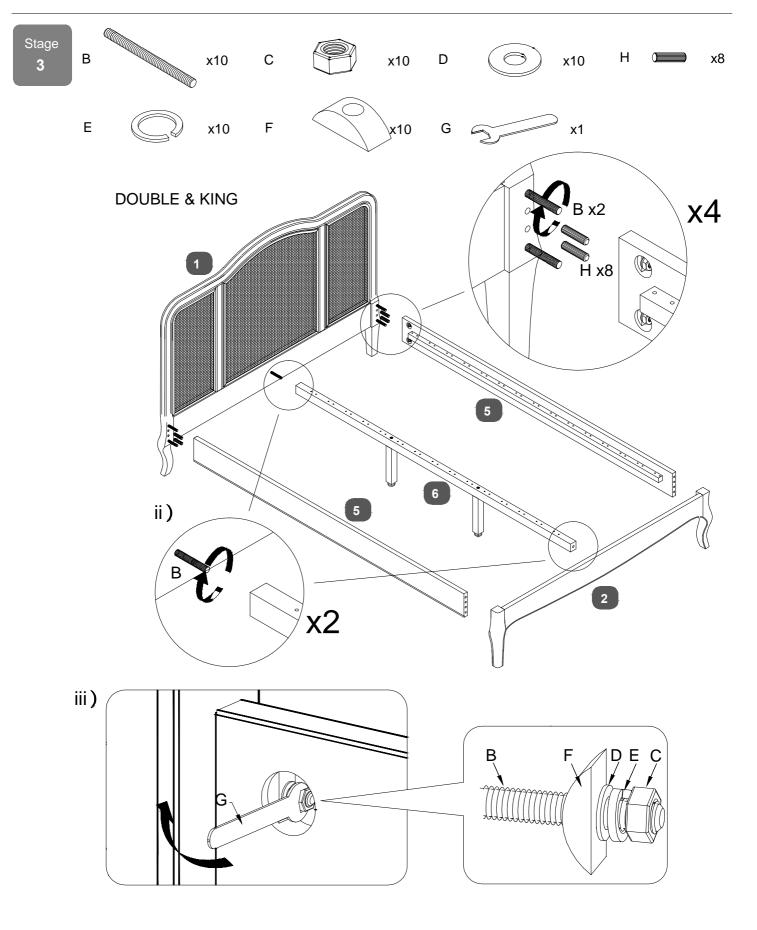
MK1 230417

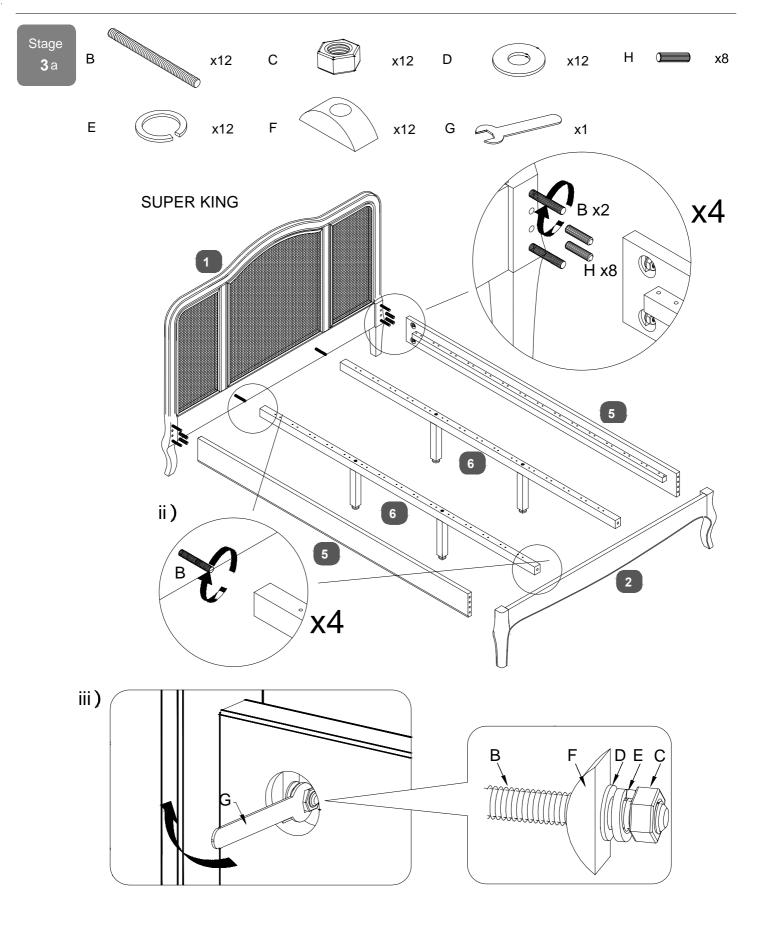
Fittings Checklist

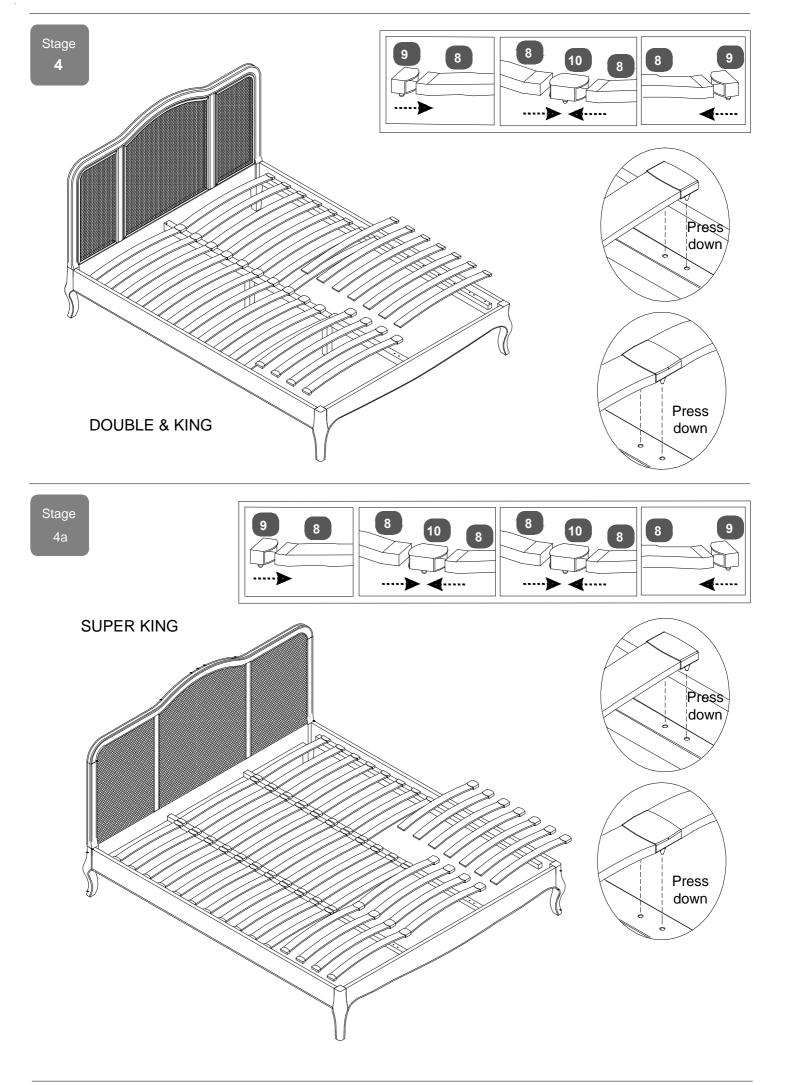
HARDWARE NEEDED FOR BED ASSEMBLY										
Code	Description		Qty	Box	Code	Description	on		Qty	Box
A	Bolts (M8x35mm) for fitting centre rail support legs	① Double&King Super King	x2 x4	3 3		Spring wash for M8 bolts		Double&King Super King	x14 x16	3 3
В	Bolts (M8x80mm) for fitting side rails (3&4) to headboard (1) and footboard (2)	Double&King Super King	x14 x16	3 3	F	Bracket		Double&King Super King	x14 x16	3 3
С	Nuts for M8 bolts	Double&King Super King	x14 x16	3 3	G	Spanner fo	or M8 bolts	5) x1	3
D	Flat washers for M8 bolts	Double&King Super King	x14 x16	3 3	Н	Dowel (M1	0 x40mm)		x10	3
					к	Allen key t	for M8 bolts		x1	3
pleas hand	Care & Maintena unlikely event of missing or da e contact your retailer. Please quoting the part code reference requesting spare or replacement	amaged parts, have this guide e numbers shov			Gene	tools	se retain you provided fo odically chec	urassembly ins r future use. k that all bolts pproximate time semble this pro	are sti e to	
Sta 1	Bed Assembly	0	K			D	K x1	Double Super I	۲ אing	g A x2 A x4

 \bigcirc









Page 6 of 7

Overall Dimensions (LWH cm)

Double:	203 x 145 x 116
King:	213 x 160 x 116
Super King:	213 x 190 x 116

Storage Dimensions (LWH cm)

Double:	193 x 137.5				
King:	203 x 152.5				
Super King:	203 x 183.5				
1 0	sions (LWH cm)				
Double:	67.5 x 5.3 x 0.9				
King:	75.1 x 5.3 x 0.9				
Super King:	60.0 x 5.3 x 0.9				
Distance between slats (cm) 8					

